





SPECIFICATION FOR 3.3V LVDS SMT TCXO MtronPTI P/N M6300S144

Electrical Specifications:

Parameter	Symbol	Min.	Тур.	Max.	Units	Conditions
Frequency of Operation	Fo		51.200000		MHz	
Frequency Tolerance		-1.0		+1.0	ppm	@ +25°C
		F	requency Sta	ability		
vs. Temperature	Δ F/F			1.0	ppm	(Max-Min)/2
		-3		+3	ppm	1 st year
vs. Aging		-1		+1	ppm	Per year thereafter.
			RF Outpu	It		
Output Type	Differential LVDS Compatible					
Output Load		100 Ω Differential			V	
Common Mode Output Voltage			1.2		V	
Differential Output Voltage		250	425	500	mV	LVDS Load
Symmetry (duty cycle)	T _{DC}	45		55	%	Referenced to 1.2 V
Rise/Fall Time	T _R /T _F			6	nS	From 20% to 80% Vcc
	S	Supply Vo	Itage & Powe	r Consum	ption	
Operating Voltage	V _{cc}	3.135	3.3	3.465	V	
Operating Current	Icc			100	mA	

Environmental Conditions:

Parameter	Symbol	Min.	Тур.	Max.	Units	Conditions	
Operating Temperature	TA	-40		+85	°C		
Storage Temperature	Ts	-55		+125	°C		
Shock	Per MIL-S	TD-202, M	ethod 213, Con	dition C (10	0 g's, 6 ms (duration, ½ sinewave)	
Vibration	Per MIL-S	TD-202, M	ethod 201 & 20	4 (10 g's fro	om 10-2000	Hz)	
Thermal Shock	Per MIL-STD-883, Method 1011, Condition A						
Thermal Cycle	Per MIL-STD-883, Method 1010, Condition B						
Hermeticity	Per MIL-STD-202, Method 112 (1 x 10 ⁻⁸ atm cc/s of helium)						
Moisture Sensitivity Level (MSL)	MSL 1						
Solderability	Per EIAJ-STD-002						
Max. Soldering Conditions	See Figure	e 1.					
Package Type 6-pad 5.0 X 7.0 X 1.9 mm leadless ceramic. RoHS compliant.				nt.			

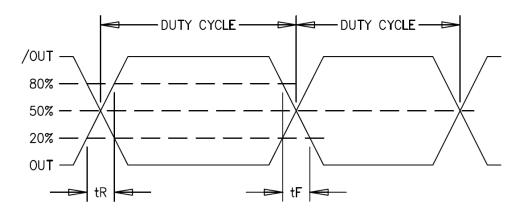




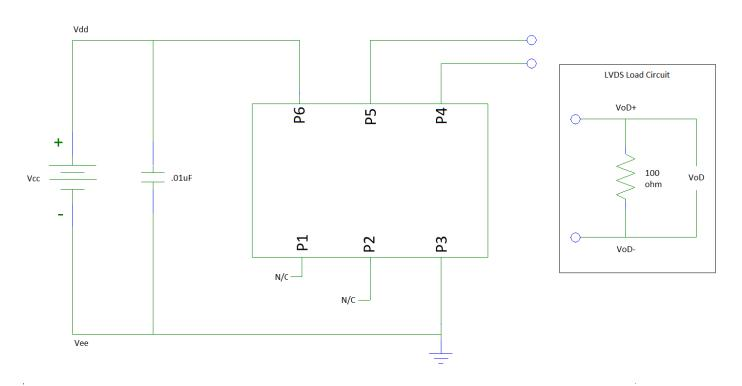


SPECIFICATION FOR 3.3V LVDS SMT TCXO MtronPTI P/N M6300S144

Output Waveform:



Typical Test Circuit & Load Circuit Diagrams:



2 of 3 The information contained herein is proprietary to MtronPTI and is submitted in confidence. This information may not be copied or divulged without written permission from MtronPTI.

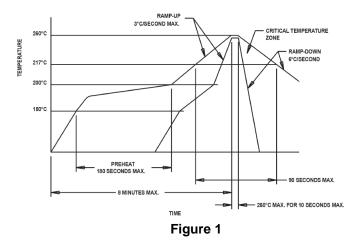




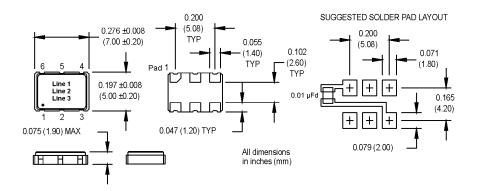


SPECIFICATION FOR 3.3V LVDS SMT TCXO MtronPTI P/N M6300S144

Soldering Conditions:



Mechanical, Marking, and Pin Out Information:



Datasheet Revision Table:

	Date	Rev.	Author	Details of Revision		
	08/06/20	А	MM	Original release.		
_						